

Switching spark gap

SSG with lead wires

 Series/Type:
 FS08X-1JGS

 Ordering code:
 B88069X5980T502

 Version/Date:
 Issue 07 / 2012-10-05

© EPCOS AG 2015. Reproduction, publication and dissemination of this publication, enclosures hereto and the information contained therein without EPCOS' prior express consent is prohibited.

EPCOS AG is a TDK Group Company.



FS08X-1JGS

B88069X5980T502

Switching spark gap

SSG with lead wires

Features

- Extremely long life time
- Stable performance over life
- Insensitive performance against variations in temperature
- Very low switching losses
- Very short breakdown time
- High reliability due to robust design
- RoHS compatibility

Electrical specifications

Nominal breakdown voltage V_N V 850 Initial values 2) Static breakdown voltage V_s¹⁾ First ignition value V_{S. FTE} after 24 hours in darkness V ≤ 1000 V Following ignition values V_{S. FIV} 748 ... 952 Electrical life time 3) Breakdown voltage V_B First ignition value V_{B, FTE} after 24 hours in darkness ≤ **1050** V Ignition time t_I at V₀ during life ms ≤ 150 Following ignition values V_{B. FIV} V 722 ... 978 Switching operations at -40 °C 40 000 Ignitions at +25: 125: 150 °C 200 000 Ignitions Test circuit parameters 1050 V Open circuit voltage V₀ Loading resistance R 68 kΩ 100 Discharge capacitance C nF 0.4 Inductance L μH Discharge peak current IP, 8 half cycles, 850 V 650 А General technical data Insulation resistance at 100 V > 100 MΩ Early ignition values below 722 V ≤ 1 % Breakdown time ≤ 50 ns Maximum switching frequency Hz 400 Maximum loading current mΑ 50 Weight ~ 2 g Marking, blue positive **EPCOS** 800 WWY O 800 - Nominal voltage - Calendar week of production WW Υ - Year of production 0 - Non radioactive

Remarks on next page

PPD AB PD / PPD AB PM

Applications

- Ignition circuits
- High voltage switch

lssue 07 / 2012-10-05



FS08X-1JGS

B88069X5980T502

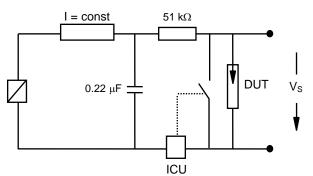
Switching spark gap

SSG with lead wires

- 1) At delivery AQL 0,65 level II, DIN ISO 2859
- ²⁾ Test circuits, fig. 1 and 2
- ³⁾ Test circuits, fig. 3 and 4

Test circuits

Fig. 1: QC test circuit (100% outgoing inspection)



DUT device under test ICU ignition control unit (sensitivity 10 ... 30 μ A) Discharge current 10 ... 20 mA

Fig. 3: QC test circuit (sampling inspection at 25 °C)

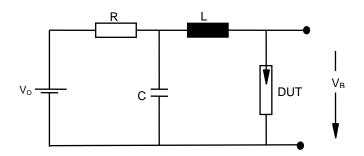


Fig. 2: Explanation of measurands

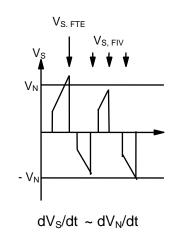
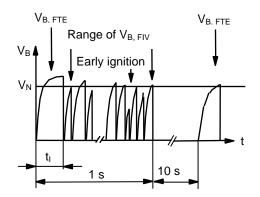


Fig. 4: Explanation of measurands



PPD AB PD / PPD AB PM

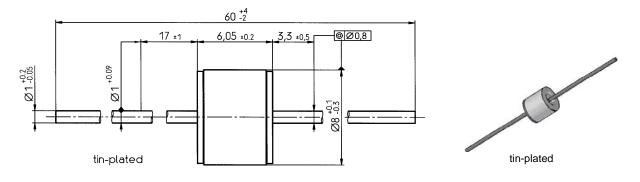


Switching spark gap

SSG with lead wires

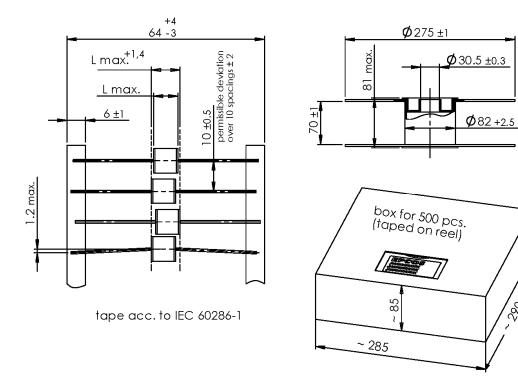
B88069X5980T502 FS08X-1JGS

Dimensional drawing in mm



Ordering code and packing advice

B88069X5980**T502** = 500 pcs. on tape and reel



Cautions and warnings

- Switching spark gaps may be used only within their specified values.
- Damaged switching spark gaps must not be re-used.

PPD AB PD / PPD AB PM

6

The following applies to all products named in this publication:

- 1. Some parts of this publication contain statements about the suitability of our products for certain areas of application. These statements are based on our knowledge of typical requirements that are often placed on our products in the areas of application concerned. We nevertheless expressly point out that such statements cannot be regarded as binding statements about the suitability of our products for a particular customer application. As a rule, EPCOS is either unfamiliar with individual customer applications or less familiar with them than the customers themselves. For these reasons, it is always ultimately incumbent on the customer to check and decide whether an EPCOS product with the properties described in the product specification is suitable for use in a particular customer application.
- 2. We also point out that in individual cases, a malfunction of electronic components or failure before the end of their usual service life cannot be completely ruled out in the current state of the art, even if they are operated as specified. In customer applications requiring a very high level of operational safety and especially in customer applications in which the malfunction or failure of an electronic component could endanger human life or health (e.g. in accident prevention or life-saving systems), it must therefore be ensured by means of suitable design of the customer application or other action taken by the customer (e.g. installation of protective circuitry or redundancy) that no injury or damage is sustained by third parties in the event of malfunction or failure of an electronic component.
- 3. The warnings, cautions and product-specific notes must be observed.
- 4. In order to satisfy certain technical requirements, some of the products described in this publication may contain substances subject to restrictions in certain jurisdictions (e.g. because they are classed as hazardous). Useful information on this will be found in our Material Data Sheets on the Internet (www.epcos.com/material). Should you have any more detailed questions, please contact our sales offices.
- 5. We constantly strive to improve our products. Consequently, the products described in this publication may change from time to time. The same is true of the corresponding product specifications. Please check therefore to what extent product descriptions and specifications contained in this publication are still applicable before or when you place an order. We also reserve the right to discontinue production and delivery of products. Consequently, we cannot guarantee that all products named in this publication will always be available. The aforementioned does not apply in the case of individual agreements deviating from the foregoing for customer-specific products.
- 6. Unless otherwise agreed in individual contracts, all orders are subject to the current version of the "General Terms of Delivery for Products and Services in the Electrical Industry" published by the German Electrical and Electronics Industry Association (ZVEI).
- 7. The trade names EPCOS, BAOKE, Alu-X, CeraDiode, CeraLink, CSMP, CSSP, CTVS, DeltaCap, DigiSiMic, DSSP, FilterCap, FormFit, MiniBlue, MiniCell, MKD, MKK, MLSC, MotorCap, PCC, PhaseCap, PhaseCube, PhaseMod, PhiCap, SIFERRIT, SIFI, SIKOREL, SilverCap, SIMDAD, SiMic, SIMID, SineFormer, SIOV, SIP5D, SIP5K, ThermoFuse, WindCap are trademarks registered or pending in Europe and in other countries. Further information will be found on the Internet at www.epcos.com/trademarks.