PRODUCT NUMBER 10122828-001LF

NOTES:

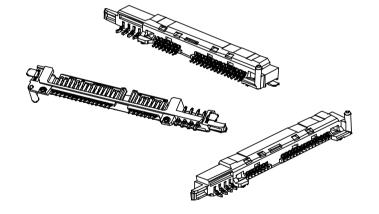
- 1. MATERIALS:
 - A. HOUSING:

HIGH TEMPERATURE THERMOPLASTIC MATERIAL (LCP), UL 94V-O, COLOR: BLACK. MAXIMUM REGRIND MATERIAL IS NOT TO EXCEED 25%.

- B. CONTACT & METAL RACKS: COPPER ALLOY.
- 2 FINISH:
- 2.1) SATA SIGNAL & POWER PINS: (MATING SIDE) 1.27um [50u"] MINIMUM, 2.54um [100u"] MAXIMUM NICKEL UNDER PLATE WITH 0.38um [15u"] MINIMUM GOLD IN CONTACT AREA.
- 2.2) JUMPER PINS (MATING SIDE) 1.27um [50u"] MINIMUM, 2.54um [100u"] MAXIMUM NICKEL UNDER PLATE WITH 0.127um [5u"] MINIMUM GOLD IN CONTACT AREA.
- 2.3) ALL SOLDER TAILS & METAL RACKS: 1.27um [50u"] MINIMUM, 2.54um [100u"] MAXIMUM NICKEL UNDER PLATE WITH 1.91um [75u"] MINIMUM PURE TIN IN CONTACT AREA.
- 3. PART MARKING: MANUFACTURE NAME, LOGO AND / OR DATE CODE SHALL BE MARKED THE SURFACE OF THE CONNECTOR APPROXIMATELY WHERE SHOWN.
- 4. ALTERNATE CORING AND RIB CONSTRUCTION FOR MOLDING PROCESS.
- 5. MOLD FLASH SHALL NOT COVER ANY PORTION OF THE MATING SURFACE AND SHALL NOT EXCEED 0.15mm MAX. AT NON-CRITICAL OR FUNCTIONAL AREA.
- 6. PACKAGING 48 PCS PER TRAY (GS-14-1405).
- 7. THIS PRODUCT MEETS EUROPEAN UNION DIRECTIVES AND OTHER COUNTRY REGULATIONS AS DESCRIBED IN GS-47-0004.
- 8. AASYMBOL WILL BE NEXT TO ANY DIMENSION. NEW VIEW. OR NOTE WHICH HAS BEEN MODIFIED WITH THE CURRENT DRAWING REVISION.
- 9. THE RETENTION FORCE: 0.7 LBS MIN. PER PIN BEFORE & AFTER REFLOW TEMPERATURE. 10 LBS MIN. PER HOUSING BEFORE & AFTER REFLOW TEMPERATURE.
- 10. FACES TO BE FLAT AND WITHOUT PARTING LINE AND GATE PLACEMENT.

2

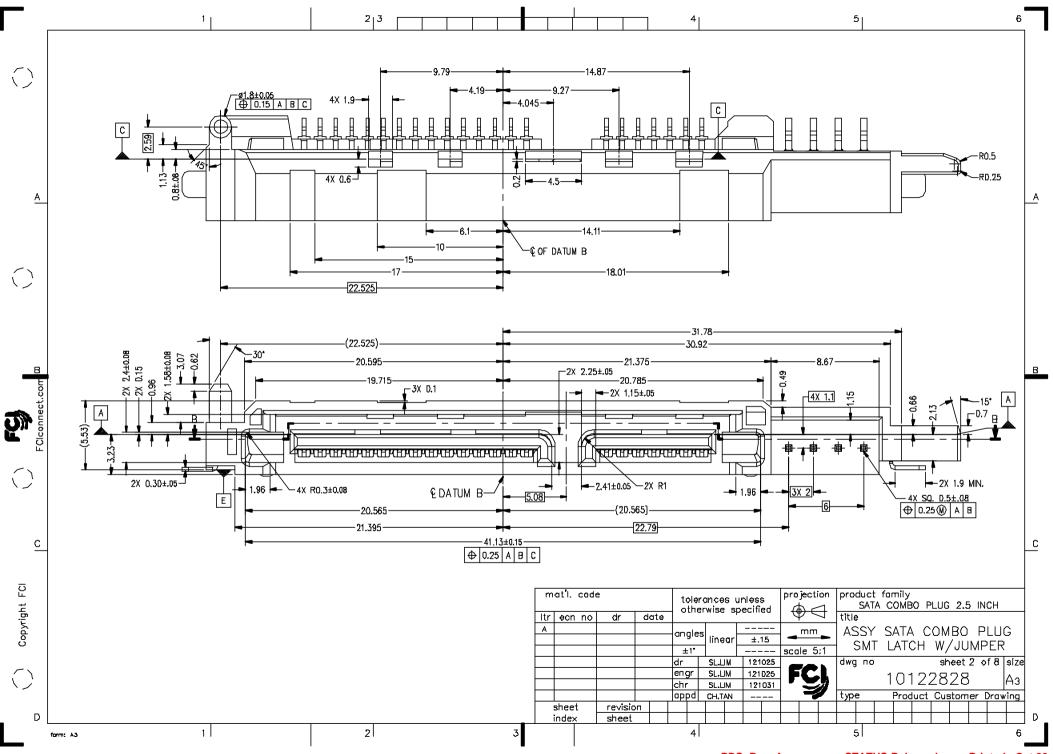
11. INTERPRET DIMENSIONS ACCORDING TO ASME Y14.5M - 1994.



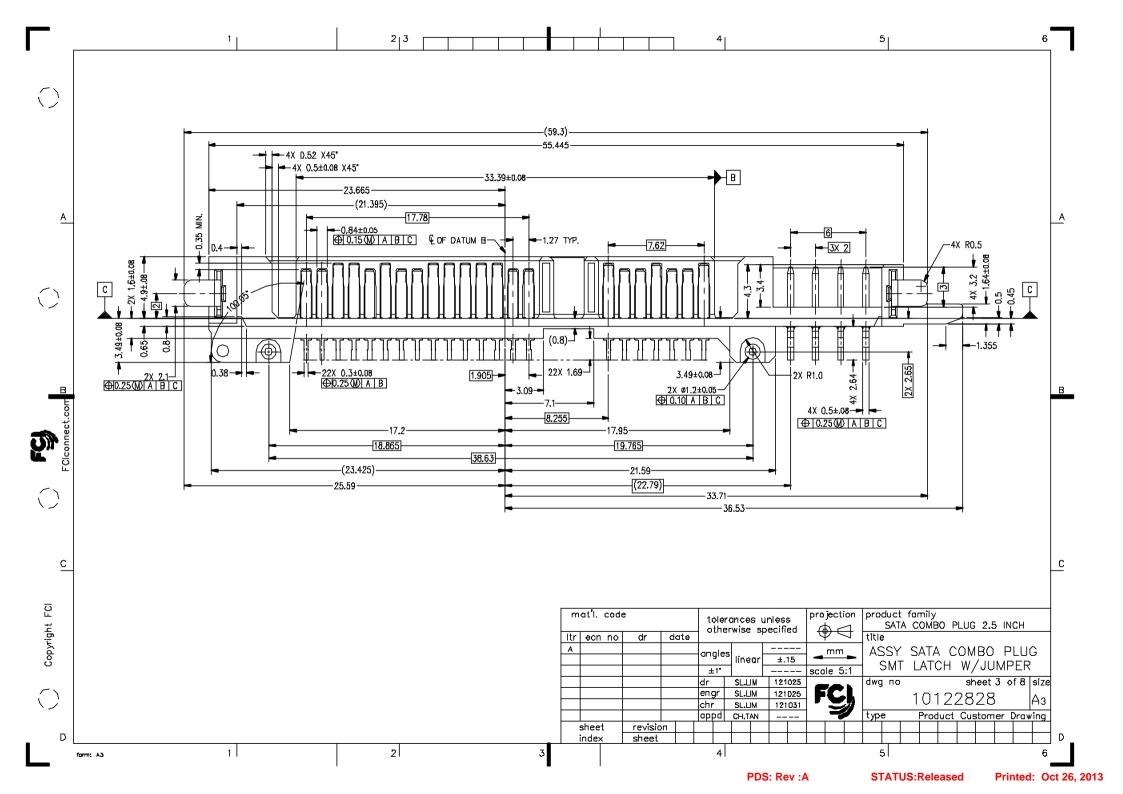
	mo	at'l. code	•							nless		pro	ject	ion -			far CDN		PLI	JG 1	2.5	INCH	1
	Itr	ecn no				otherwise specified							title										
4	Α	513-0043	SL₊LIM	1310	23	angles linear						_mm_		. /	lss	Υ.	SA	TA	CC)ME	30	PL	ЦG
								±.	15	-		_											
ļ					±1	±1"					500	<u>le 1</u>		SMT LATCH W/JUMPE									
						dr		SL.L	_IM	121	025	_			dwç	no			sh	reet	1 0	f 8	size
						eng	<u> </u>	\$L,L	JM.	121	025		C	.1		1	\cap	10	25	37:	Q		۸.
					chr SL.LIM		IM	M 121031		FC			10122828 A4										
						app	d	CH.TAN							type Product Customer Dro						Draw	ing	
		sheet	revision	Α	Α	Α	Α	Α	Α	Α	Α												
		index	sheet	1	2	3	4	5	6	7	8												

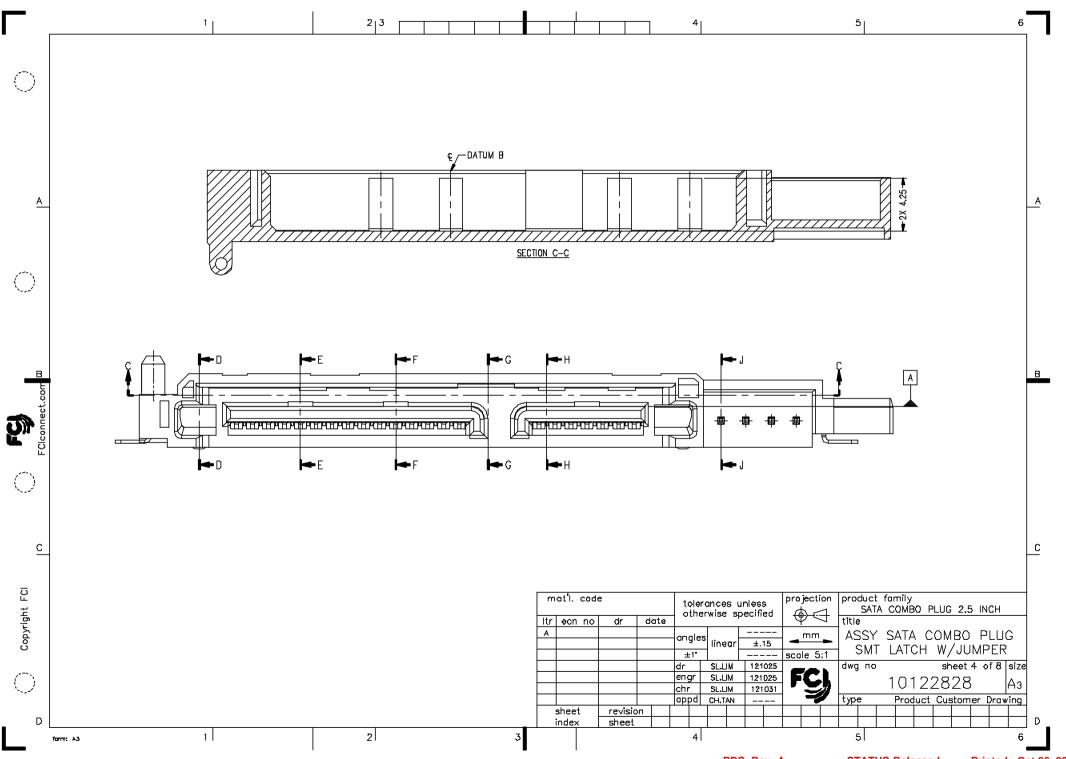
PDS: Rev :A

STATUS: Released

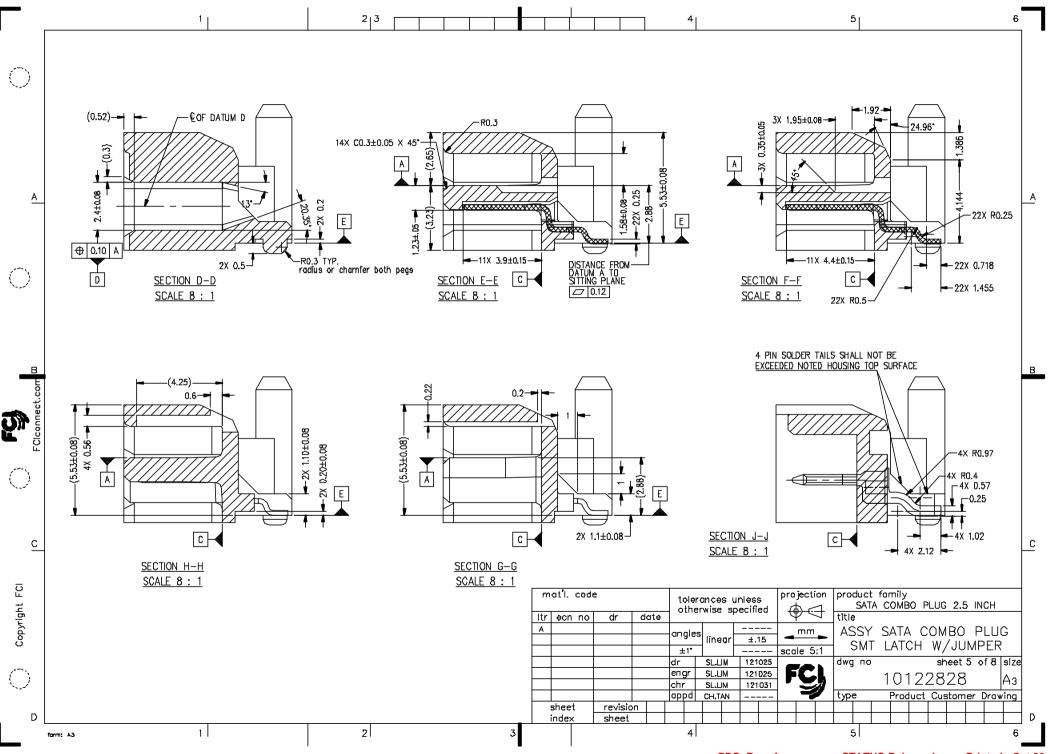


STATUS:Released

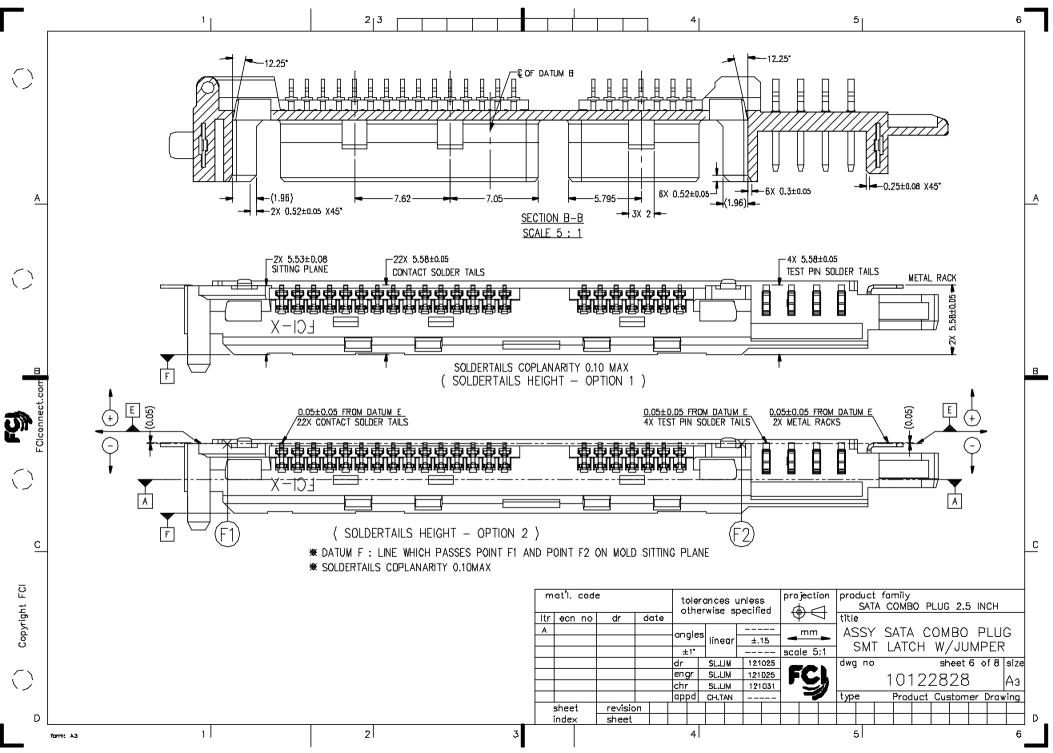




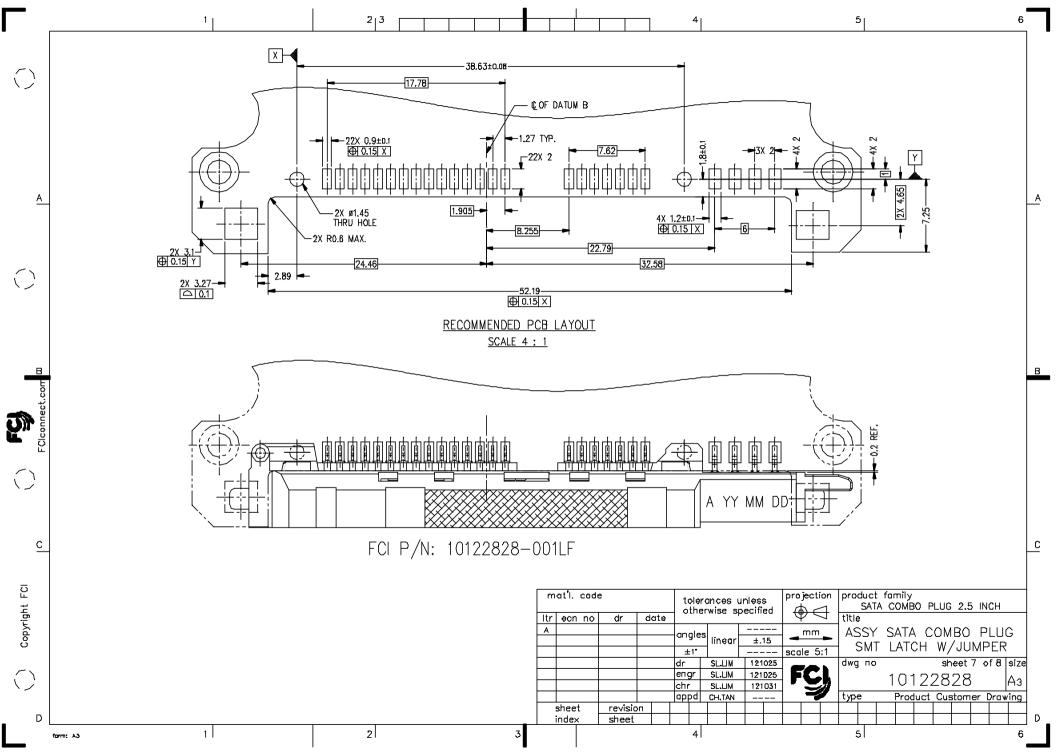
STATUS:Released



STATUS:Released



STATUS:Released



STATUS:Released

